


<u>General Instructions</u> –


- 1. Please do your Summer Vacation Home Work of all subjects in "Three in One" note-book.
- 2. Parents are requested to help their wards in doing their Holiday Homework.

Mathematics

- 1. Write numbers (1, 2, 3, and 4) in note book (Write 5 times).
- 2. Do practice in note book (3 times).
- i) Standing Line



iv) Circle



ORAL:-Recognise number 1 to 10.

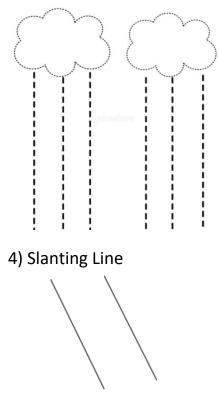
Colour:-Learn Primary colour Red and Green.

Book work:-

(Numeracy Maths reading and activity level -1)- Book name Fill Page- Page no- 5 to 10

<u>ENGLISH</u>

- 1) Practice letters L, T, I, E, F, O, and V (Write 5 times.)
- 2) Do practice (Writing work should done three times in Three in one notebook).
- 3) Standing Line



5) Sleeping Line

ORAL:-Recognise alphabets A to Z. **Book work:-**(English reading and activity Practice worksheets Level - 1 Term- 1) - Book name Fill Page:-Page No- 3 to 7

English Rhymes:-

1) Morning song

2) Good-bye song

G.K and Conversation:-

- 1. What is your name?
- 2. What is your father's name?
- 3. What is your mother's name?
- 4. What is your school name?
- 5. Where do you live?
- 6. Learn action words- Eating, jumping, sleeping, flying, weeping and reading.
- 7. Learn body parts name.
- 8. Learn magic words sorry, thank you, please, welcome, excuse me.

<u>E.V.S</u>

(Word around me) -Book name

-Learn favourite colour, food, and toy.

-Level-1 (Page no.7) Learn My family members.

-Page no.8 Paste pictures of your family members.

-Fill the page no.9

(Let us check Language 1, Language -2 Numeracy and E.V.S Level -1, Term-1) - Book name -Fill the page no- 1 to 5.

<u>Hindi</u>

Standing line sleeping line :-




Sleeping line

Make big half circle



Make full circle



Small half circle



भाषा1- हिंदी पठन एवम क्रियाकल्पना अभ्यास कार्य पत्रक- Level -1 - Term -1 Fill the page number 3 to 8. Learn Hindi rhymes- मुस्कान, भैया जी, कोयल एवं भारत देश | Oral- अ से अ: तक याद करे |